Multi-Way Ball Valves

3 Series

Ball valve multi-port gauge valves 1,000 psi to 6,000 psi

3-Way SB Series

Multi-port panel mounting ball valves rated 1,000 psi to 3,000 psi

3-Way PSB Series

High pressure Multi-port panel mounting ball valves rated up to 6,000 psi

3-Way USB Series

High pressure Multi-port ball valves rated up to 10,000 psi

3-Way Rhino Valve

3-Way heavy duty ball valves 6,000 psi & 10,000 psi

3T Series

3-Way T ported ball valves 6,000 psi rated

X4 Series

4-Way ball valves 6,000 psi rated

X5 Series

5-Way - 1 x bottom inlet x 4 selectable outlets 6,000 psi & 10,000 psi rated


Specialised ball Valves & Manifolds

Various types shown

How to order the above

An explanation of the part numbering system

3 Series



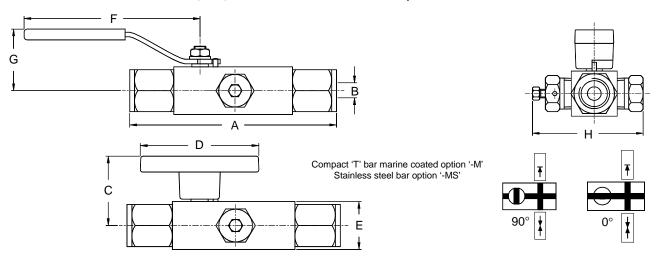
General Information

Ball valve multi-port gauge valves 1,000 psi to 6,000 psi

The multiport gauge (ball valve) is designed to provide an economical method for mounting gauges with the facility to test and calibrate gauges and pressure switches. The '3' series, being a ball valve construction / clear bore, offers roddability due to it's straight through flow passage. The valve is available with male, female, compression end or standpipe inlet and 3 x outlets. It can also be supplied complete with a swivel gauge adapter for 360° rotation gauge positioning.

Design Features

- Bi-directional floating ball design to ensure leak-proof shutoff on pressure or vacuum.
- Anti-blowout internally loaded stem for safety.
- Positive 90° action.
- Replaceable seats and seals for extended life.
- Choice of inlet style i.e. male, female, compression end or standpipe connection.
- Available with vent and blanking plugs (if specified).
- Pressure / Temperature rating -20°C to 250°C temperature differs at 3,000 psi.
- Extended versions are made to allow for pipe lagging of 50mm or 100mm.
- Full material traceability.
- 100% Hydrostatic testing.
- Materials of construction can be supplied to meet the requirements of NACE MR-01-75 latest revision.



Part Numbers

St/St Part No.	Connections Size	A NPT	B (Bore)	С	D	E	F	G	Н	Cv *	Kv *	Weight (kgs)
32MNS	1/4" NPT MXF	121	10	48	75	32	115	38	70	2.0	1.7	0.7
32FNS	1/4" NPT FXF	111	10	48	75	32	115	38	70	2.2	1.9	0.6
34MNS	1/2" NPT MXF	152	10	48	75	32	115	38	70	4.2	3.6	0.8
34FNS	1/2" NPT FXF	137	10	48	75	32	115	38	70	4.2	3.6	0.7
32KNS	1/4" O.D. X 1/4" F NPT	126	10	48	75	32	115	38	70	4.2	3.6	0.6
34KNS	1/2" O.D. X 1/2" F NPT	140	10	48	75	32	115	38	70	4.2	3.6	0.7

* = Inline through bore connection.

For 3,000 psi add Prefix 'H' i.e. H34FNS For 6,000 psi add Prefix 'P' i.e. P34FNS

For vent and blanking plugs add 'YP'-'BP' i.e. 34MNS - 'VP' - 'BP'
Seat materials: 1000 psi = PTFE - 2000 psi = RTFE - 3000 psi = Acetal - 6,000 psi = Peek®
Seal Materials: Body = PTFE - Stem = Peek®

See technical section for important additional valve data. Note: Bore may vary dependant upon end connection selected.

Dims are in mm (Appx)



Europe (UK) Europe (UK)
Tel: 01484 710511 Fax: 01484 713009
International: ++ 44 1484 710511
USA & Canada
Tel:++(1)519 7878655 Fax:++(1)519 787 8740
http://www.alco-valves.com



3-Way SB Series

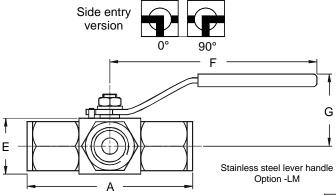
General Information

1,000 psi to 3,000 psi rated

The 3-way L-Port diverter valves are an economical and safe method of diverting high pressure lines, where several high 2-way valves may have been used. Ensuring an altogether safe, compact and easy to install solution to low and high pressure diversion. Available in bottom or side entry body formats. Materials of construction include 316 stainless steel, brass, carbon steel, monel, hastalloy, titanium, duplex and other exotic alloys. Many options apply including locking devices, actuator operation etc.

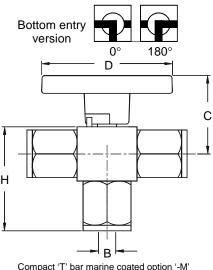
Design Features

- Rated 1,000 psi (SB) and 3,000 psi (HSB).
- Flexible 4 piece design.
- Solid, strong yet compact body construction.
- Anti blow out stem for safety.
- Suitable for panel mounting (with T bar) or actuation.
- Light, quick and positive 90° action side entry & 180° action on bottom entry version.
- Available in 316ss/Monel / Duplex / Hastalloy / Titanium / Carbon Steel
- Pressure / Temperature rating -50°C to 230°C
- Repair kits available should the valve require maintenance to prolong its service life.
- Low operating torque under pressure.
- Panel mounting facility as standard, ideal for actuation.
- Full material traceability.
- 100% Hydrostatic testing.
- Materials of construction can be supplied to meet the requirements of NACE MR-01-75 latest revision.



VALVE SIZE	I	J	K	L							
1/4"-3/4"	27	24	5	27							
1"	38	38	5	38							
4 Holes M4 x 10 mm deep											





Compact 'T' bar marine coated option '-M' Stainless steel "T" bar option '-MS'

Note: Should side loading be required consult factory.

Part Numbers

Note: 1" valves come with lever handle only

St/St Part No.	Connections FxFxF Bottom entry	A BSPP	A NPT	B (Bore)	С	D	E	F	G	H BSPP	H NPT	Cv	Kv	Weight (kgs)
SB2NS-3B	1/4" NPT	61	68	10	39	77	25	115	38	54	57	1.5	1.3	0.6
SB3NS-3B	3/8" NPT	74	74	10	39	77	25	115	38	61	61	1.5	1.3	0.6
SB4NS-3B	1/2" NPT	78	93	10	39	77	28	115	38	61	70	1.5	1.3	0.6
SB6NS-3B	3/4" NPT	85	95	13	42	77	32	115	40	68	74	5.0	4.3	0.9
SB8NS-3B	1" NPT	109	116	19	48	100	41	150	60	85	89	11.3	9.8	1.7

Add 'H' for 3,000 psi version i.e. HSB4NS-3B

Change '3B' to '3L' for side entry version i.e. SB3NS-3L Change 'N' to 'P' for BSPP threads i.e. SB4PS-3L

Change "N" to "T" for BSPT threads i.e. SB4TS-3L

Seat materials: 1,000 psi = PTFE - 2000 psi = RTFE - 3000 psi = Acetal

Note: temperatures differ on different pressure ratings

See technical section for important additional valve data.

Dims are in mm (Appx)



Europe (UK) Europe (UK)
Tel: 01484 710511 Fax: 01484 713009
International: ++ 44 1484 719511
USA & Canada
Tel:++ (1)5197676655 Fax:++ (1)5197676740
http://www.alco-valves.com



3-Way PSB Series

General Information

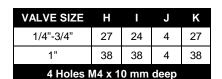
6,000 psi rated

The 3-way L-Port diverter valves are an economical and safe method of diverting high pressure lines, saving the use of several high pressure 2-way valves. Ensuring an altogether safe, compact and easy to install solution to high pressure diversion. Available in bottom or side entry body formats. Materials of construction include 316 stainless steel, monel, hastalloy, titanium, duplex and other exotic alloys.

Design Features

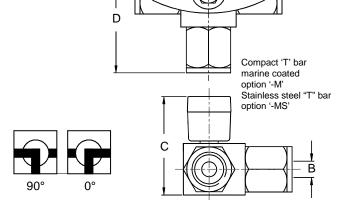
- Low operating torque under pressure.
- Flexible 4 piece design.
- Solid, strong yet compact body construction.
- Anti blow out stem for safety.
- Can be supplied suitable for actuation if specified.
- Light, quick and positive 90° action side entry & 180° action on bottom entry version.
- Repair kits available should the valve require maintenance to prolong its service life.

- Pressure / Temperature rating -20°C to 250°C
- Choices of 'T' bar or lever handle, connection sizes and material of construction.
- Panel mounting facility as standard (4 off M4 x 10mm).
- Full material traceability.
- 100% Hydrostatic testing.
- Materials of construction can be supplied to meet the requirements of NACE MR-01-75 latest revision.

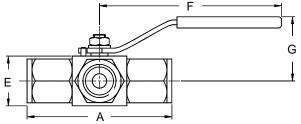








Stainless steel handle option -LM



Note: Should side loading be required, consult the factory

Note: for severe service version, see our Rhino valve range

Part Numbers

St/St Part No.	Connections FxFxF side entry	A BSPP	A NPT	B (Bore)	С	D NPT	D BSPP	E	F	G	CV	ΚV	Weight (Kgs)
PSB2NS-3L	1/4" NPT	61	68	6	58	52	48	32	115	42	1.5	1.3	0.6
PSB3NS-3L	3/8" NPT	74	74	6	58	55	53	32	115	42	1.5	1.3	0.6
PSB4NS-3L	1/2" NPT	78	93	6	58	64	55	32	115	42	1.5	1.3	0.6
PSB6NS-3L	3/4" NPT	85	95	13	58	68	62	38	115	42	5.0	4.3	0.8
PSB8NS-3L	1" NPT	109	116	19	84	85	81	50	165	80	11.3	9.8	1.2

Change '3L' to '3B' for bottom entry version i.e. PSB4NS-3B Change 'N' to 'P' for BSPP threads i.e. PSB4PS-3L Change "N" to"T" for BSPT threads i.e. PSB4TS-3L

Seat materials: 6,000 psi = Peek® Seal Materials: Body = PTFE - Stem = Peek® Dims are in mm (Appx)

See technical section for important additional valve data.



Europe (UK)
Tel: 01484 719511 Fax: 01484 713009
International: ++ 44 1484 710511

USA & Canada Tel:++(1)5197876855 Fax:++(1)5197876740 http://www.alco-valves.com



3-Way USB Series

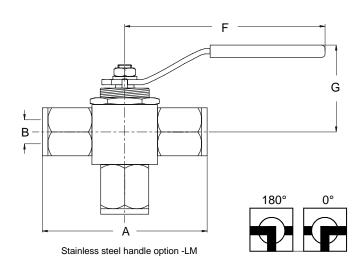
General Information

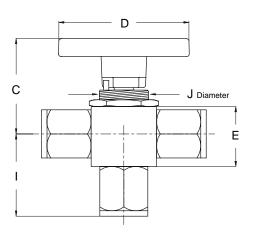
10,000 psi rated

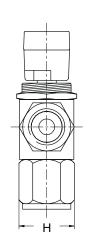
The 10,000 psi 3-way L-Port Diverting ball valve range are bottom entry with 180° & 90° action. The USB offers low torque smooth positive action with floating seat design. 4piece flexibility, with the added advantage of single nut panel mounting facility. Dynamic seats and Trunnion Mounted Ball design, a compact way to divert high pressure lines safely. Materials of construction include 316 stainless steel, monel, hastalloy, titanium, duplex and other exotic alloys. Many other standard options apply including lever handle, locking devices, actuators etc.

Design Features

- Rated up to 10,000 psi.
- Flexible 4 piece design.
- 180° operation as standard (90° operation version can be supplied).
- Anti blow out stem for safety.
- Dynamic Seats and Trunnion Mounted Ball.
- Light, quick and positive 180° action.
- Single nut type Panel mounting facility for easy panel installation or actuation.
- Pressure / Temperature rating -20°C to 250°C
- Available in 316ss/Monel/Duplex.
- Repair Kits available to prolong valve life.
- Fitted with compact "T" bar handle as standard.
- A choice of handle, connection sizes and material of construction.
- 100% Hydrostatic testing & Full material traceability.
- Materials of construction can be supplied to meet the requirements of NACE MR-01-75 latest revision.







Compact 'T' bar marine protection coated option '-M' Stainless steel 'T' bar option '-MS'

Note: this valve is for bottom entry use only

Part Numbers

St/St Part No.	Connections FXFXF Bottom entry	A BSPP	A NPT	B (Bore)	С	D	E	F	G	Н	I BSPP	 NPT	J Clearance	CV	KV	Weight (kgs)
USB2NS-3B	1/4" NPT	62	68	5	58	78	32	115	42	32	33	37	28	1.5	1.3	0.9
USB3NS-3B	3/8" NPT	74	74	5	58	78	32	115	42	32	39	39	28	1.5	1.3	0.9
USB4NS-3B	1/2" NPT	78	93	5	58	78	32	115	42	32	41	48	28	1.5	1.3	0.9

For BSPT change 'N' to 'T' i.e. USB4TS-3B For BSPP change 'N' to 'P' i.e. USB4PS-3B For stainless steel lever handle add -LM

Seal Materials: Body = PTFE - Stem = Peek® Seat materials: 10.000 psi = Peek®

Dims are in mm (Appx)

See technical section for important additional valve data.



Europe (UK) Europe (UK)
Tel: 01484 719511 Fax: 01484 713009
International: ++ 44 1484 710511
USA & Canada
Tel:++(1)519767665 Fax:++(1)5197676740
http://www.alco-valves.com





General Information

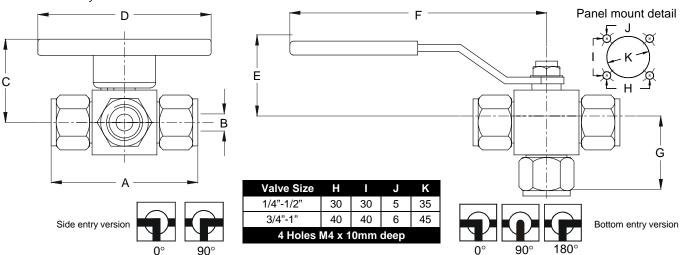
3 way heavy duty ball valves 6,000 psi & 10,000 psi

The Rhino valve is aptly named due to its strong and rugged construction and high design specification. The Rhino is a true "heavy duty small bore" multi-purpose ball valve that will withstand arduous services and unkind operator treatment. The Rhino can deliver a greater field life than other valves presently available in the market place. Because of this the Rhino would suit any application where it may experience shock loading, impacts, thermal changes in excess of normal application parameters. Or any application where extra confidence is required to be sure failure is minimised. The Rhino is available in sizes 1/4" to 1" with threaded, socket weld or twin ferrule compression ends. Available in side or bottom entry 3-way (L-ported) versions.

Design Features

- Oversize handle, stem and ball for extra strength.
- *Rated upto 6,000 psi to ASME B16.34 or 10,000 psi working pressure version.
- Soft primary seating, with metal secondary seating.
- Available in 316ss / Monel / Duplex / Hastelloy.
- Panel mounting & stainless steel lever handle as standard.
- Internally loaded anti-blow out stem for safety.
- Low operating torque under pressure.
- Flexible design with strong and compact body.
- Light, quick and positive 90° action (180° action on bottom entry version.

- *Pressure / Temperature rating -20°C to 250°C or higher temperature option (-HT) see graph.
- A choice of "T" bar or lever style handles, connection sizes and material of construction.
- Full material traceability for all major components.
- 100% Hydrostatic and gas testing.
- Can be side loaded without the disadvantages of being a trunnion ball (small bore size).
- Materials of construction can be supplied to meet the requirements of NACE MR-01-75 latest revision.



Part Numbers St/St Part No. Connections R С Ε F Cv Weight A NPT D G Κv Size (Bore) (Kgs) RV2NS-3L 1/4" 70 52 77 38 150 48 1.5 1.3 0.60 10 RV3NS-3L 3/8" 74 10 52 38 150 48 1.5 1.3 0.62 77 RV4NS-3L 1/2 86 10 52 77 38 150 48 1.5 1.3 0.65 RV6NS-3L 95 45 3/4 13 56 77 150 0.95 52 5 4.3 RV8NS-3L 125 19 63 200 9.8 11.3

Note: BSPP & BSPT dims are equal to NPT dims - Change '3L' to '3B' for bottom entry version i.e. RV4NS-3B Change 'N' to 'P' for BSPP threads i.e. RV4PS-3L - Change 'N' to 'T' for BSPT threads i.e. RV4TS-3L Seat options, PTFE, Peek®, Graphoil (high temperature) Seal materials: body = PTFE - Stem = Peek® - HT = graphoil

See technical section for important additional valve data.



Europe (UK) : 01484 710511 Fex : 01484 713009 International : ++ 44 1484 710511

USA & Canada Tel:++(1)5197676855Fax:++(1)5197676740 http://www.alco-velves.com

3T Series



General Information

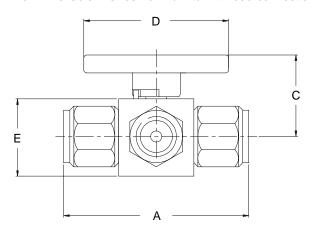
3-Way T Ported Ball 6,000 psi rated

The Alco 3T series "T" ported high pressure diverting ball valve range offers a compact and safe way to divert, control, vent, or sample high pressure liquid or gas mediums. Manufactured from high integrity bar-stock material the "3T" is suitable for use in hostile environments. Available in threaded sizes from 1/4" to 1". The "3T" is available in several flow configurations (shown below) offering more flexibility and usefulness to any system design. Various handle orientations can be specified at the time of the order, otherwise 3T1 (configuration 1) is supplied as standard. Lever handle, locking device and actuators can be fitted as options.

Design Features

- High pressure up to 6,000 psi.
- "T" ported ball design for various high pressure flow diversions or isolation orientation.
- Low operating torque under pressure.
- Flexible five piece design.
- Solid, strong yet compact body construction.
- Anti blow out stem for safety.
- Light, quick and positive 90° action side entry.
- 3 handle orientations for two flow formats.
- Soft seat for first time bubble tight diversion or isolation.
- Available in sizes from 1/4" to 1" thread connections.

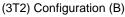
- Pressure / Temperature rating -20°C to 250°C
- Suitable for actuation (if specified)
- Choices of 'T' bar or lever handle, connection sizes and material of construction.
- Repair kits available should the valve require maintenance to prolong its service life.
- Panel mounting facility as standard.
- Full material traceability.
- 100% Hydrostatic testing.
- Materials of construction can be supplied to meet the requirements of NACE MR-01-75 latest revision.



Handle

(3T1) Configuration (A)

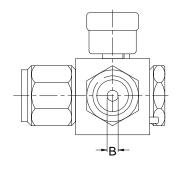






(3T3) Configuration (C)





Part Numbers

St / St	Flow Cor	low Configuration Part No.		Connections	Α	В	С	D	Е	CV	ΚV	Weight
Part No.	Α	В	С	F x F x F side entry		(Bore)						(Kgs)
SB2NS-	3T1	3T2	3T3	1/4"	78	6.5	48	77	40	1.0	0.86	0.7
SB3NS-	3T1	3T2	3T3	3/8"	78	6.5	48	77	40	1.0	0.86	0.75
SB4NS-	3T1	3T2	3T3	1/2"	97	6.5	48	77	40	1.0	0.86	0.8
SB6NS-	3T1	3T2	3T3	3/4"	120	10	55	100	51	1.8	1.55	1.4
SB8NS-	3T1	3T2	3T3	1"	130	10	55	100	51	1.8	1.55	1.7

To change flow configuration to configuration 2 change 1 to 2 i.e. SB4NS-3T2 Change 'N' to 'P' for BSPP threads i.e. SB4PS-3T2 Seat materials: 1,000 psi = PTFE Seal Materials: Body = PTFE - Stem = Peek®

Dims are in mm (Appx)

See technical section for important additional valve data.



Europe (UK)
Tel: 01484 710511 Fax: 01484 713009
International: ++ 44 1484 710511

USA & Canada Tel:++(1)5197676655 Fax:++(1)5197676740 http://www.alco-valves.com

REF: AVCAT2K041

© 1999

X4 Series



General Information

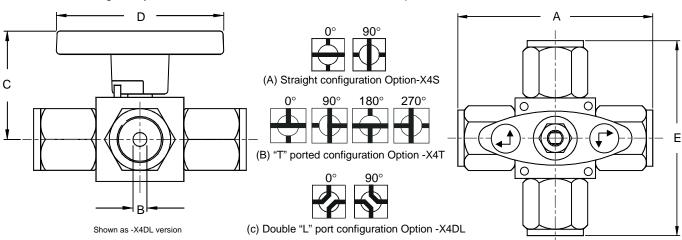
6,000 psi rated

The 4-way multi diverter valves are an economical and safe method of diverting high pressure lines, this replaces several high pressure 2-way valves. Ideal for sampling or vent / dumping applications. Ensuring an altogether safe, compact and easy to install solution to high pressure diversion, using the inlet pressure to actuate the floating ball ensuring a tight seal on the seat. Available in bottom or side entry body formats. Materials of construction include 316 stainless steel, brass, carbon steel, monel, hastalloy, titanium, duplex and other exotic alloys.

Design Features

- Rated 6,000 psi.
- Low operating torque under pressure.
- Flexible 4 piece design.
- Solid, strong yet compact body construction.
- Anti blow out stem for safety.
- Suitable for actuation.
- Light, quick and positive 90° action side entry & 180° action on bottom entry version.
- Panel mounting facility as standard.

- Pressure / Temperature rating -50°C to 260°C
- Repair kits available should the valve require maintenance to prolong its service life.
- Choices of 'T' bar or lever handle, connection sizes and material of construction.
- Full material traceability.
- 100% Hydrostatic testing.
- Materials of construction can be supplied to meet the requirements of NACE MR-01-75 latest revision.



Part Numbers

St / St	Flow Cor	nfiguration	Part No.	Connections	Α	В	С	D	Е	CV	KV	Weight
Part No.	Α	В	С	(Female x Female x Female)		(Bore)						(Kgs)
SB2NS-	X4S	X4T	X4DL	1/4" NPT	78	6	48	77	78	1.0	0.86	1.1
SB3NS-	X4S	X4T	X4DL	3/8" NPT	78	6	48	77	78	1.0	0.86	1.1
SB4NS-	X4S	X4T	X4DL	1/2" NPT	97	6	48	80	100	1.0	0.86	1.1
SB6NS-	X4S	X4T	X4DL	3/4" NPT	120	10	55	100	130	1.5	1.3	1.5
SB8NS-	X4S	X4T	X4DL	1" NPT	130	10	55	100	130	1.5	1.3	1.8

Double 'L' ported version change -X4S to -X4DL i.e. SB4NS-X4DL

Change 'N' to 'P' for BSPP threads i.e. SB4PS-X4

Seat materials: 6,000 psi = PTFE Seal Materials: Body = PTFE - Stem = Peek®

Dims are in mm (Appx)

See technical section for important additional valve data.

© 1999



Europe (UK)
Tel: 01484 710511 Fex: 01484 713009
International: ++ 44 1484 710511

USA & Canada Tel:++(1)5197876855 Fax:++(1)5197876740 http://www.alco-valves.com

X5 Series



General Information

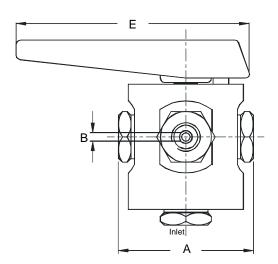
1 x bottom inlet x 4 selectable outlets 6,000 & 10,000 psi rated

The compact "X5" series eliminates the use of several 2 or 3 way ball valves and complicated fitting combinations. Rated up to 10,000 psi this versatile valve is a real time and space saver. One common inlet, and four outlets. The X5 is especially suited for panel work as it comes complete with 2 x M5 panel mounting holes or a panel mount nut. Pressure ranges from vacuum to 10,000 psi. The compact design offers a multitude of end connections and options. The "X5" Series is manufactured in all stainless steel marine specification fitted with a stainless steel flow indicating arrow style handle as standard.

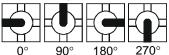
Design Features

- Compact 4 way design (with optional added vent facility).
- Trunion mounted.
- Rated upto 10,000 psi.
- Bi-directional floating seat design to ensure leak-proof shut-off on pressure or vacuum.
- Light, quick and positive action.
- Low operating torque under pressure.
- Strong, compact body construction.
- Anti blow out stem for safety.
- Suitable for actuation.

- Pressure / Temperature rating -20°C to 250°C
- Repair kits available should the valve require maintenance to prolong its service life.
- Choices of flow indicating arrow (standard) or stainless steel lever handle.
- Full material traceability.
- 100% Hydrostatic testing.
- Materials of construction can be supplied to meet the requirements of NACE MR-01-75 latest revision.

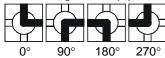


Configuration (A)



Bottom entry single flow / selector

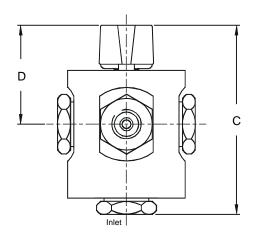
Configuration (B)



Bottom entry L port flow / selector Configuration (C)



Bottom entry 180° straight flow



Part Numbers

St/St Part No.		Configu Part No		Connections Size	A NPT	B (Bore)	С	D	E	CV	KV	Weight (kgs)
	Α	В	С									
SB2NS-	X5A	X5B	X5C	1/4" NPT	64	5	90	48	110	1	0.86	1.1
SB3NS-	X5A	X5B	X5C	3/8" NPT	86	5	101	48	110	1	0.86	1.2
SB4NS-	X5A	X5B	X5C	1/2" NPT	108	5	112	48	110	1	0.86	1.4

Can be supplied with twin ferrule compression connections Change "N" for "K" i.e. SB4KS-X5A

6,000 psi as standard add "U" for 10,000 psi version i.e. USB2NS-X5A

Optional bleed valve / vent facility (-V) i.e. SB4NS X5A-V

Optional screw in vent valve (-V V) i.e SB4NS X5A-V V
Seat materials: 6,000 psi = Peek® Seal Materials: Body = PTFE - Stem = Peek®

Dims are in mm (Appx)

See technical section for important additional valve data.



Europe (UK)
Tel: 01484 710511 Fex: 01484 713009
International: ++ 44 1484 710511
USA & Canada
Tel:++(1)5197876855 Fex:++(1)5197676740
http://www.alco-velves.com

Specialised Ball Valves & Manifolds



2 valve manifolds for gauge / instrument applications




3 valve manifolds



Double block & bleed valve manifolds, various formats see our DBB catalogue.



Isolation and venting valve manifold construction offers 360° rotation of a gauge without the use of a swivel gauge adapter, orifice weld style



5 ball valve construction manifolds, remote or direct mounting style, rodable, viscous services, soft seat, high pressure.



The high cycle Alco Centurion™ ball valve, made to last. Using low emission packings Suitable for actuator use.

© 1999



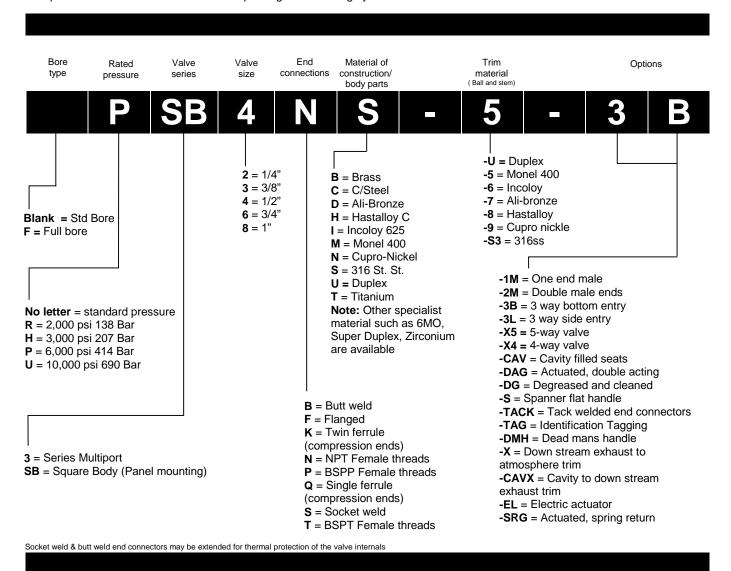
Europe (UK)
Tel:: 01484 710511 Fax:: 01484 713009
International:: ++ 44 1484 719511
USA & Canada
Tel::++(1) 519 767 665 Fax::++(1) 519 767 6740
http://www.alco-valves.com

How to order Multi-Way Valves

Our part number system is made up of alphanumeric / generic code system as explained below. An example is :-

1/2" NPT female x female x female 316ss 'SB' series 3-way "L" ported bottom entry ball valve, Monel® ball & stem, fitted with compact "T" bar handle rated 414 BAR (6,000 psi).

The part number shown below is made up using the following system:-



NOTE 1: The pressure ratings quoted within our literature are maximum hydrostatic pressure ratings for the valves. Certain options available are the products / designs of other manufacturers, Alco valves cannot accept any responsibility for these products unsuitability or failure in service.

NOTE 2: It is always advisable to refer to specific product literature or contact our technical sales department when ordering valves as some of these options are available only on certain styles of valves. Any special end connections such as compression ends or butt / socket weld may limit the rated working pressure of the valve or component supplied in accordance with the relevant specification of design or use of that method of connection. The valve or component will still carry the maximum working pressure markings in accordance with the valve or component design not the connection method as they vary.

© 1999



Europe (UK) Europe (UK)
Tel: 01484 710511 Fax: 01484 713609
International: ++ 44 1484 710511
USA & Canada
Tel:++(1)519 787685 Fax:++(1)519 787 8740
http://www.alco-valves.com